

HOW MUCH IS 20%?

INCREASING STATISTICAL LITERACY AMONG STUDENTS

IAOS Conference, 6 to 9 December 2016 in Abu Dhabi Kerstin Hänsel "It is the educational mandate

of the 21st century

to teach all humans statistical reasoning,

which means anything less than critical thinking,

to enable them to assess risks appropriate."

Prof. Dr. Gerd Gigerenzer

Director of Max-Planck-Institute of Educational Research & Harding Center

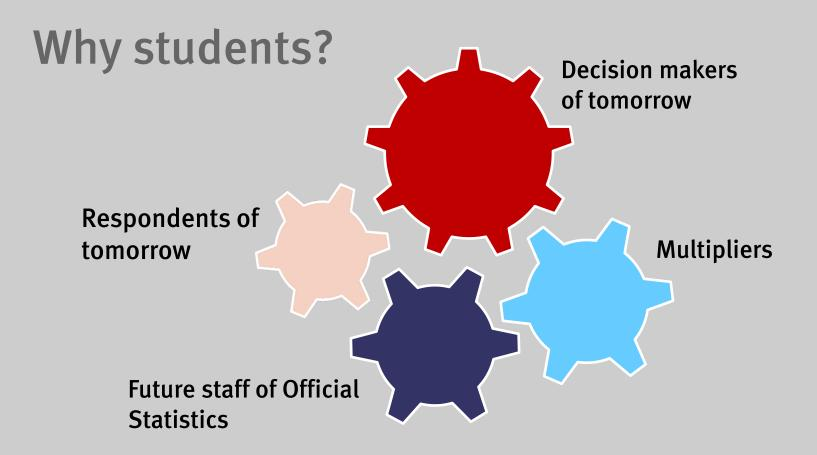


Current challenges for NSIs

- Fundamental changes in communication (channels)
- Free data for everyone
- Private data providers break the monopoly of NSIs

→ Branding of Official Statistics (ESS Vision 2020)





-> Students are one of the core user groups for future reputation



Reputation analysis 2013

Percentage of students* who...



... know Destatis and use the data

42%



User survey

2016: Survey among university students and lecturers

Students

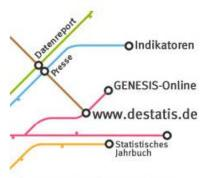
- Two different types:
 - 1. Statistics laypersons: search for aggregated data, want to pass their exam
 - 2. Statistics experts: raw data, free access
- Need support in scientific work
- Look for further certified qualification
- Would like to meet Destatis in social media
- Have high trust in their lecturers and follow their recommendations

Lecturers

- Have high trust in official statistics
- Are "lone fighters"
- Have low resources for teaching materials
- Need value-added products for their teaching
- Appreciate E-Learning (integration in their curriculum)




Datenrecherche



O chagpa - Fotolia.com / eigene Bearbeitung

- Die richtigen Daten finden: Erste Schritte
- · Was wir haben und was nicht
- Hilfe für wissenschaftliche Arbeiten
- · Bibliothek: Literatursuche

Statistik verstehen




- E-Learning Statistik
- · Gütesiegel "Amtliche Statistik"

Forschen



- Forschungsdaten
- · Gerhard-Fürst-Preis

Infothek



- · Interaktiv & anschaulich
 - Deutschland
 - Europa
- Statistics Explained: Europäische Statistiken
- · Soziale Medien
 - Twitter Eⁿ
 - Youtube L[™]
- Publikationen

Arbeiten bei Destatis



- Stellenangebote
- Praktikumsplätze
- Ausbildung
- · Bewerbungsinformationen
- · Destatis als Arbeitgeber
- → Arbeiten bei Destatis

Veranstaltungen



 Kolloquien und Tagungen von Destatis

@ storm - Fotolia.com



Data search at Destatis



- Data search: first steps
- What we provide
- Writing a scientific paper



Statistics explained




- E-learning Statistics
- Seal of quality "official statistics"
- Campus files



E-learning Statistics

Visualisation with charts, tables & maps



Time: 40 minutes

→ Start


Mean & average values



Time: 60 minutes

Under construction

Measures of dispersion



Time: 40 minutes

Under construction

Under construction:

Statistical sources


Statistical units & variables

How to develop indicators

Methods of data collection

Correlation analysis & bivariate frequencies

Measures of concentration



Time: 20 minutes

Under construction



Researchers welcome




- Research/ Microdata access
- Gerhard Fürst Award

y 13



Infodesk with interactive products >



- Interactive applications
- Statistics explained
- Publications
 - Social media channels







Job vacancies



- Job vacancies
- Internships
- Apprenticeships
- **Employer: Destatis**



Meet Destatis



- Conference calendar
- Conference documentation
- Archive of presentations



Next steps

- Expansion of e-learning
- Distribution issues
- Visualisation products
- Partnerships and co-operation
- Pupils are students of tomorrow



Thank you for your attention!

